Michigan Department of TREASURY

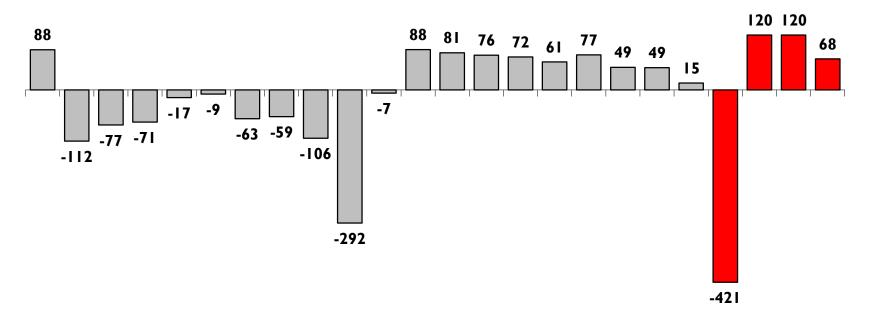
Engagement. Service. Improvement.

Brookings Hutchins

Rachael Eubanks, Treasurer February 10, 2021

Michigan Job Gains Expected Through 2023

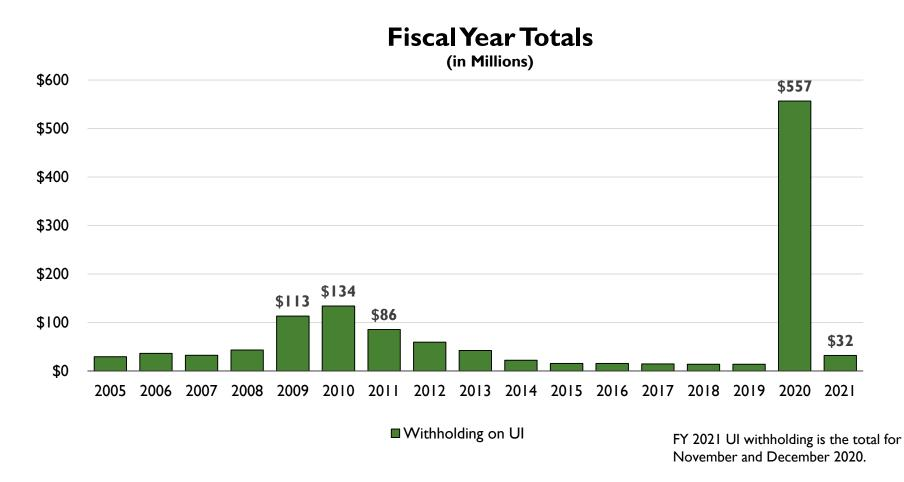
Change in Michigan Wage and Salary Employment Thousands



Average Agency Forecasts

Withholding on Unemployment Benefits

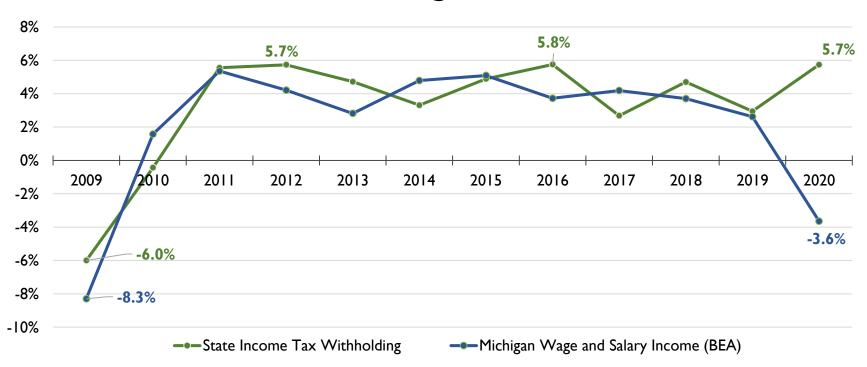
Withholding on unemployment benefits in FY 2020 is over four times the level in FY 2009 or FY 2010. The support for withholding from unemployment benefits has been unprecedented.



Withholding Nears Record Growth in FY 2020

The change in state income tax withholding has outpaced the change in wages and salary income during the pandemic.

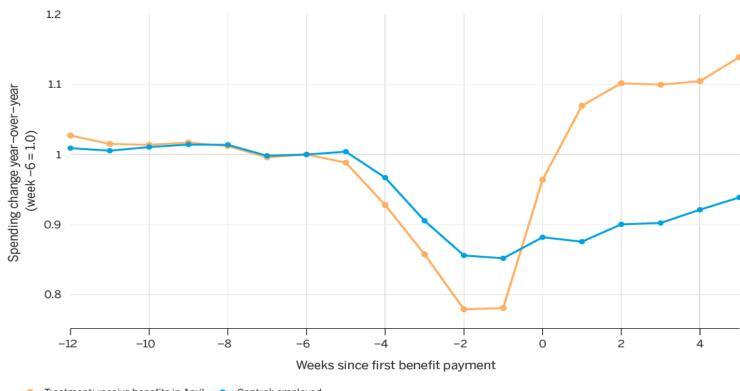
Withholding versus Wage and Salary Income Percent Change from Prior Year



Unemployment Benefits Drive Spending Higher

Unemployed people receiving benefits are spending about 73 cents of every dollar received and spending at rates higher than those who keep their jobs





Treatment: receive benefits in April Control: employed

Note: This figure shows the change in spending year-over-year around the start of unemployment benefits. The x-axis shows the number of weeks since the first benefit payment. The treatment group, shown in orange, receives benefits beginning in April. The control group, shown in blue, is employed workers. See "Data and analytical approach" sectionfor details on how the control group is constructed. The y-axis is normalized to one at six weeks prior to the first benefit payment.

Online Spending Boosts Sales and Use Tax Revenue

- In FY20, sales and use tax collections from online shopping and mail order businesses totaled over \$493 million, an increase of over \$318 million from the FY19 level of only \$175 million
- Since the beginning of the pandemic, collections from online retailers have averaged \$65 million per month, up from about \$17 million per month in the twelve months prior to the pandemic

Monthly Sales and Use Collections Values in Millions of Dollars

