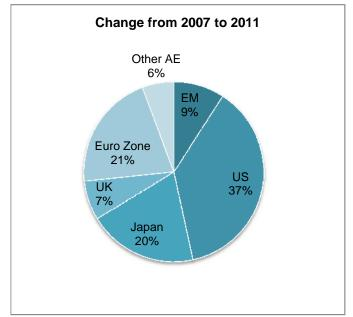
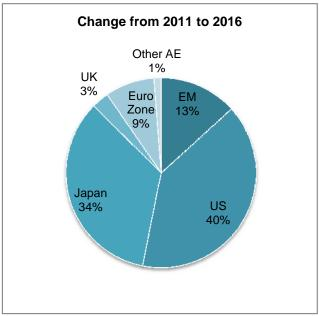


Figure 4: Contributions to Changes in World Net Government Debt

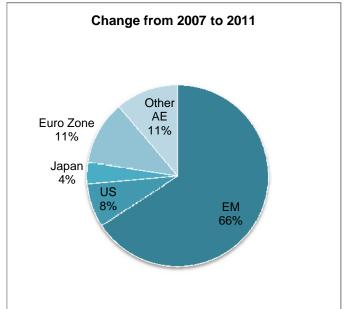


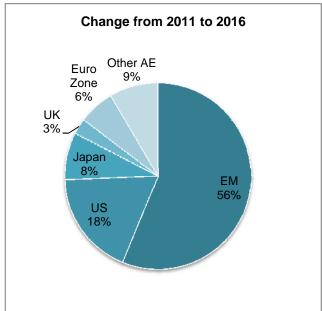


Notes: These charts show the contributions of different countries/ country groups to the changes in the absolute levels of world net government debt (measured in a common currency at market exchange rates). Net debt is used except for the following countries that report only gross debt data: Advanced Economies -- Czech Republic, Greece, Hong Kong SAR, Singapore, Slovak Republic and Slovenia; Emerging Market Economies -- Argentina, China, India, Indonesia, Malaysia, Pakistan, Peru, Philippines, Romania, Russia and Thailand.



Figure 5: Contributions to Changes in World GDP





Notes: These charts show the contributions of different countries/ country groups to the changes in the absolute levels of world GDP (measured in a common currency at market exchange rates).